

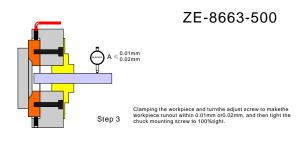
Chuck installation

Adjustable Chuck

Spindle Nose Adapter Plate Adjustable Screw - 8pcs Adapter Plate Adapter Plate ZE-8663-500











Please take off the indicator from the chuck OD , the chuck body radial runout is not reference. Please adjust the workpiece to $0.01 \, \text{mm}$.

DIN 6350 Standard Chuck

